



NStruction Mounting

BicyLift Hitch for Douze Cycles V2

FlexiModal SASU 11 rue du Clos Courtel - CS30817 35708 RENNES cedex 7 FRANCE www.fleximodal.fr


Required tools

4 mm 5 mm


Mounting

0- Position the bike on a flat surface on its stand and rear wheel.


1- remove the 2 M6 dropout fixing screws on the left side and the M5 mudguard fixing screw on the left side



2- Remove the unscrewed plate from the dropout (in red on the picture).



3 - fix the hitch with the screws provided:



Security check

Before using the hitch, check that the screws have been correctly positioned and tightened. Make sure that the rear disc brake caliper has not been moved during operation and that the brake is fully operational.